Day 1

Read and Think

First, read the text out loud with proper phrasing. Then answer the question in a complete sentence.

This summer Mom, Dad, Mike, and I went camping. We packed our van with

tents, sleeping bags, and backpacks and set off on the long drive to get to

the campsite.

1. What have you learned about the characters and the setting that is important to the story setup?

Read and Think

First, read the text out loud with proper phrasing. Then answer each question in a complete sentence. Underline the evidence for your answers in the text and draw a line to the question it answers.

At last, we arrived. Dad stopped the van at campsite number nine and told us,

"It is time to set up camp!"

1. What is the initiating event? _____

2. What can you infer about the family's plan?

3. Did you underline the evidence in the text? yes no



Reading Series Two: *My Summertime Camping Trip* Homework Day 1, Page 1 of 2

Day 1, continued



Summarize and Synthesize

Think about what the family wants based on the two passages you read on the last page.

Somebody wanted	What did the family want?	The family wanted to go camping
Because	Can you infer why the family wanted to go camping?	because
But	But what did they have to do first, even before they left their house?	But
So	So what did the family do?	So
Then	Then what happened when they arrived at the campsite?	Then



Reading Series Two: My Summertime Camping Trip Homework Day 1, Page 2 of 2

Parent Signature _____

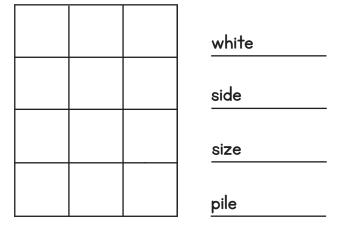
Name:_____

Date:_____

Day 2

Spell the Words

Spell the words in the sound boxes.





Reading Series Two: My Summertime Camping Trip Homework Day 2, Page 1 of 2


Day 2, continued

Retell Part of the Story

Use the pictures to help you write a retell the family's attempts to carry out their plan to set up their campsite. You can use more paper to write if you need to.



First...



Then...



Next...



After that...



Reading Series Two: My Summertime Camping Trip Homework Day 2, Page 2 of 2

Parent Signature ____

Name:_____

Date:____


Day 3

Retell Part of the Story

Use the pictures to help you write a retell the family's attempts to have fun camping. You can use more paper to write if you need to.



First...



Then...



Next...



After that...



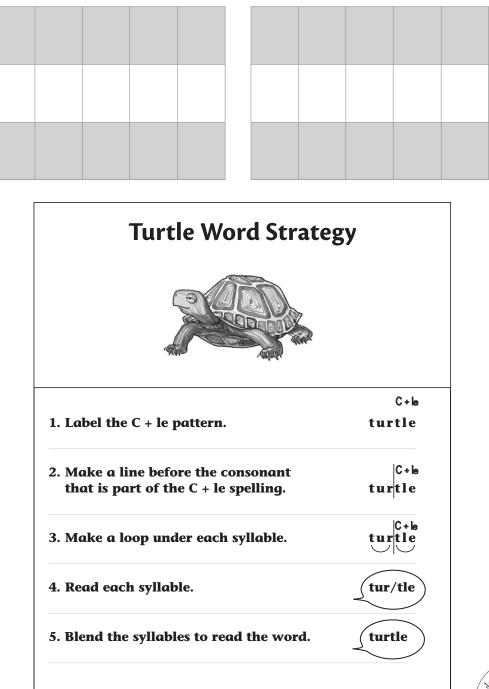
Reading Series Two: My Summertime Camping Trip Homework Day 3, Page 1 of 2

Day 3, continued

Turtle Word Strategy

Map and divide the words on the Turtle Word Strategy map. Use the Turtle Word Strategy checklist to help you.

Words: little, ripple



ison Publishing Logar

Reading Series Two: My Summertime Camping Trip Homework Day 3, Page 2 of 2

Parent Signature _

Date:

Day 4

Spell the Word

Spell the word in the sound boxes.

five

Read and Think

First, read the text out loud with proper phrasing. Then answer each question in a complete sentence. Underline the evidence for your answers in the text and draw a line to the question it answers.

At last, it was bedtime. I was so happy to be in our tent. Mom and Dad

tucked us in, then they zipped up the zipper on the tent flap.

As I drifted off, I was happy because we still had five more nights of

camping... and five more nights of marshmallows for dessert!

1. What happens at the end of the story? _____

2. How does the narrator feel at the end? Why does the character feel this way? _____



Reading Series Two: My Summertime Camping Trip Homework Day 4, Page 1 of 2

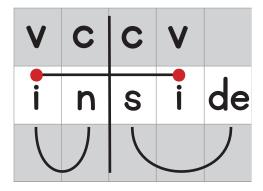
Day 4, continued

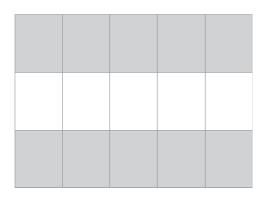
Rabbit Word Strategy

Map and divide the words on the Rabbit Word Strategy map. Use the Rabbit Word Strategy checklist to help you. The first one is done for you.

Words: inside, ignite, bedtime

Rabbit Word Strates	gy
. First, map the word in the white grid boxes. Then, find the vowels. Make the red dots.	rabbit
2. Connect the dots with a line.	rabbit
3. Label the vowels "V".	rabbit
4. Label the consonants between the vowels "C".	rabbit
5. See the VCCV pattern. Make a line between the consonants.	rabbit
6. Make a loop under each syllable.	rabbit
7. Read each syllable.	rab/bit
3. Blend the syllables to read the word.	rabbit







Reading Series Two: *My Summertime Camping Trip* Homework Day 4, Page 2 of 2

Parent Signature ____

Day 5

Think and Write

If you were on this family's camping trip, what would have been your favorite part of the trip? Be sure to give evidence for your opinion. You can use more paper to write if you need to.



Reading Series Two: My Summertime Camping Trip Homework Day 5, Page 1 of 2

Day 5, continued

Sort Words by Vowel Pattern

Sort the words into the syllable columns on the chart below. Use the checklist at the top of the chart to help you.

Words: by, camp, drive, packs, miles, trunks, stripes, be, size, fire, pile, cast, flash, we, snug, still, lines, so, time



publishing.

My Summertime Camping Trip Homework Day 5, Page 2 of 2

Silent e Syllable Checklist (VCe) in nume my nume my nume my nume my nume my nume in the first vowel? (yes) is there the letter e after that consonant? (yes) is there the letter e after that consonant? (yes) is the letter e after that is the letter e after that is the letter e after that is the letter e after the consonant is a silent? (yes) Then it is a silent e syllable.	Silent e					
Inverte say my function of the same	Closed syllable					
Ican set my namef Open Syllable Checklist (V) Ican set my namef I. How many vowels do you see? (one) I. How many vowels do you see? (one) 2. Do you see a consonant after the vowel? (no) I. How many vowel? (no) I. Istem I. Do you hear a long vowel sound, the same as the letter's name? (yes) Then it is an open syllable	Open syllable					